

3701, 40, Simin-daero 365beon-gil, Dongan-gu, Anyang-si, Gyeonggi-do, 14057, Korea Tel: +82-31-425-6200 / Fax: +82-31-424-0450 www.kes.co.kr

Report No .: KES-RE-18T0255 Page (1) of (26)

Test Report

Test Report No. : KES-RE-18T0255 Date of Issue : September 11, 2018

Description of Product : PoE Switch Model No. : SPN-10080P

Variant Model

Applicant : Hanwha Techwin Co., Ltd.

Address : 51542 1204, Changwon-daero, Seongsan-gu, Changwon-si, Gyeongsangnam-do

Manufacturer 1 : D-TECH CO., LTD.

Address : 173-25, Saneop-ro, Gwonseon-gu, suwon-si, Gyeonggi-do, Korea

(Suwon Industrial Complex)

Manufacturer 2 : HANWHA TECHWIN(TIANJIN) CO., LTD.

Address : No.11 Weiliu Rd, Micro-Electronic Industrial park, TEDA, Tianjin, 300385,

People's Republic of China

Manufacturer 3 : HANWHA TECHWIN SECURITY VIETNAM CO., LTD.

Address : Lot O-2, Que Vo Industial Zone extended area, Nam Son commune, Bac Ninh city,

Bac Ninh province, Vietnam

Applicable Regulation : EN 50155 : 2007 Railway applications - Electronic equipment used on rolling stock

EN 61373: 2010 Railway applications - Rolling stock equipment -

Shock and vibration tests

Test Date

: February. 07. 2018 — September. 07. 2018

Tested by:

Byung min, Lee

Test Engineer

Reviewed by:

Kang sun, Lee Technical Manager



Testing Laboratories for Safety and RF Compliance C-3701, 40, Simin-daero 365beon-gil, Dongan-gu, Anyang-si, Gyeonggi-do, 14057, Korea Tel: +82-31-425-6200 / Fax: +82-31-424-0450

Testing Laboratories for EMI and EMS Compliance 473-21, Gayeo-ro, Yeoju-si, Gyeonggi-do, 12658, Korea Tel: +82-31-883-5092 / Fax: +82-31-883-5169

This report shall not be reproduced except in full, without the written approval of KES Co., Ltd. The results shown in this test report refer only to the sample(s) tested unless otherwise stated. The authenticity of the test report, contact shchoi@kes.co.kr



3701, 40, Simin-daero 365beon-gil, Dongan-gu, Anyang-si, Gyeonggi-do, 14057, Korea Tel: +82-31-425-6200 / Fax: +82-31-424-0450 www.kes.co.kr Report No.: KES-RE-18T0255 Page (2) of (26)

TABLE OF CONTENTS

1	General information ····	3
2	Information of E.U.T	3
3	Shock and vibation tests ·····	4
4	Cooling test ·····	14
5	Dry heat test (T2)	18
6	Dry heat test (TX) ·····	22
7	Used instrument list	26



3701, 40, Simin-daero 365beon-gil, Dongan-gu, Anyang-si, Gyeonggi-do, 14057, Korea Tel: +82-31-425-6200 / Fax: +82-31-424-0450 www.kes.co.kr Report No.: KES-RE-18T0255 Page (3) of (26)

1. General information

1.1 Introduction

Company Name	KES Co., Ltd.	
Name of President / CEO	Young, Kim	
Address	C-3701, Simin-daero 365-40, Dongan-gu, Anyang-si, Gyeonggi-do, 14057, Korea	
Tel	+82-31-425-6200	
Fax	+82-31-424-0450	
E-mail	kes@kes.co.kr	

1.2 Laboratory

Address	C-3701, Simin-daero 365-40, Dongan-gu, Anyang-si, Gyeonggi-do, 14057, Korea 473-21, Gayeo-ro, Yeoju-si, Gyeonggi-do, 12658, Korea
Tel	+82-31-425-6200
Fax	+82-31-424-0450

2. Information of E.U.T

1) Product : PoE Switch 2) Model : SPN-10080P

3) Ratings: DC (9 - 36) V, 11 A

4) Use of report: For quality management



3701, 40, Simin-daero 365beon-gil,
Dongan-gu, Anyang-si, Gyeonggi-do, 14057, Korea
Tel: +82-31-425-6200 / Fax: +82-31-424-0450

www.kes.co.kr

Report No.: KES-RE-18T0255 Page (4) of (26)

3. Shock and vibration tests:

EN 61373 : 2010 Railway applications – Rolling stock equipment – Shock and vibration tests

1) Scope

This International Standard specifies the requirements for testing items of equipment intended for use on railway vehicles which are subsequently subjected to vibrations and shock owing to the nature of railway operational environment. To gain assurance that the quality of the equipment is acceptable, it has to withstand tests of reasonable duration that simulate the service conditions seen throughout its expected life.

Simulated long-life testing can be achieved in a number of ways each having their associated advantages and disadvantages, the following being the most common:

- a) amplification: where the amplitudes are increased and the time base decreased;
- b) time compression: where the amplitude history is retained and the time base is decreased (increase of the frequency);
- c) decimation: where time slices of the historical data are removed when the amplitudes are below a specified threshold value.

2) Purpose and choice of the tests

Symbol	Test description
	Class A Cubicles, subassemblies, equipment and components mounted directly on or under the car body.
Category 1 Body mounted	Class B Anything mounted inside an equipment case which is in turn mounted directly on or under the car body. NOTE 1 Class B should be used when it is not clear where the equipment is to be located.
Category 2 Bogie mounted	Cubicles, subassemblies, equipment and components which are to be mounted on the bogie of a railway vehicle
Category 3 Axle mounted	Subassemblies, equipment and components or assemblies which are to be mounted on the wheelset assembly of a railway vehicle.

3) General

This standard is intended to highlight any weakness/error which may result in problems as a consequence of operation under environments where vibration and shock are known to occur in service on a railway vehicle. This is not intended to represent a full life test. However, the test conditions are sufficient to provide some reasonable degree of confidence that the equipment will survive the specified life under service conditions.



3701, 40, Simin-daero 365beon-gil, Dongan-gu, Anyang-si, Gyeonggi-do, 14057, Korea Tel: +82-31-425-6200 / Fax: +82-31-424-0450 www.kes.co.kr Report No.: KES-RE-18T0255 Page (5) of (26)

4) Simulated long-life test

Item	Detailed description	Remarks
Test date	February 20, 2018 - February 23, 2018	_
Environmental conditions	Temperature : (25.0 ± 10.0) °C, Humidity : (50 ± 25) % R.H.	_
Power conditions	■ Store (Power OFF) ☐ Action (Power ON)	-
Categories	■ Category 1 (■ Class A □ Class B) □ Category 2 □ Category 3	_

Direction time and test level

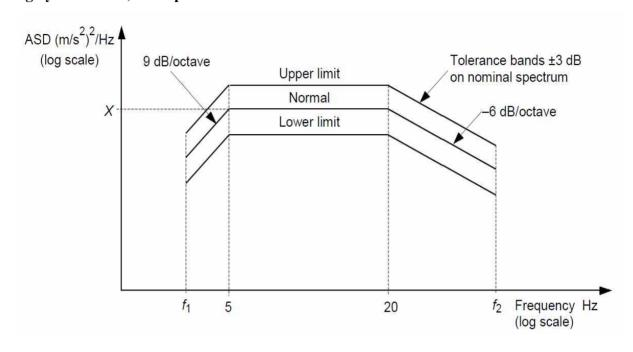
Vertical (5 h)		Transverse (5 h)		Longitudinal (5 h)	
Frequency [Hz]	ASD Levels [m/s²)²/Hz]	Frequency [Hz]	ASD Levels [m/s²)²/Hz]	Frequency [Hz]	ASD Levels [m/s²)²/Hz]
5	0.532	5	0.131	5	0.234
20	0.532	20	0.131	20	0.234
150 -6 dB/oct		150	-6 dB/oct	150	-6 dB/oct
4.25 m/s ² r.m.s		2.09 r	n/s ² r.m.s	2.83 1	m/s ² r.m.s

ASD spectrum Category 1 (■ Class A □ Class B) Re		Refer to 3.5)	
Initial	Visual inspection	Mechanical damage, loosening of screw, etc.	-
measurements	Functional test	Normal operation check	-
Intermediate	Visual inspection	Not-Applicable	-
measurements	Functional test	Not-Applicable	-
Final	Visual inspection	Mechanical damage, loosening of screw, etc.	-
measurements	Functional test	Normal operation check	-



3701, 40, Simin-daero 365beon-gil, Dongan-gu, Anyang-si, Gyeonggi-do, 14057, Korea Tel: +82-31-425-6200 / Fax: +82-31-424-0450 www.kes.co.kr Report No.: KES-RE-18T0255 Page (6) of (26)

5) Category 1 – Class A, ASD spectrum

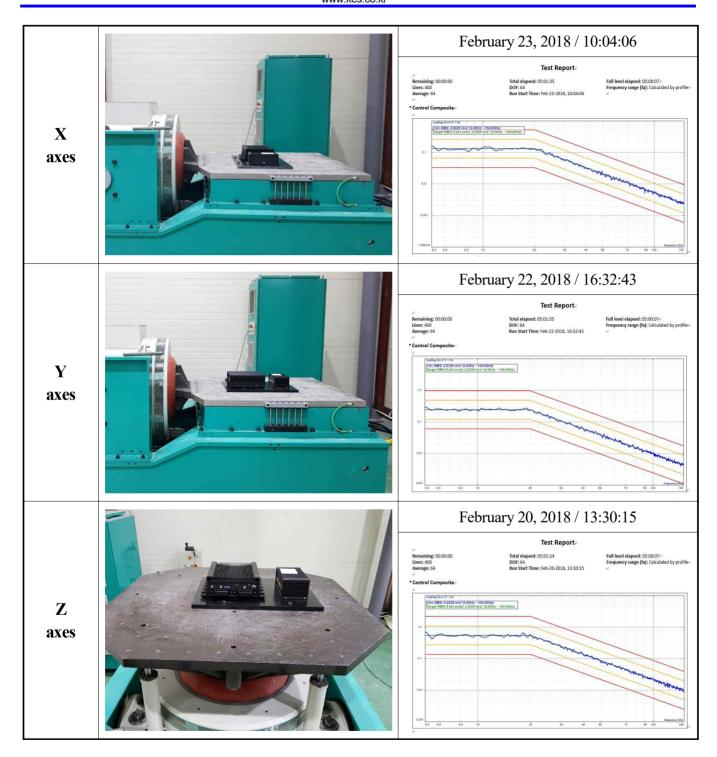


6) Simulated long-life test result

Test Items	Test standard	Test result	Remarks
Simulated long-life test	Simulated long-life test at increased random vibration level according to Category 1, Class A test method. There should be no abnormalities and no mechanical defects when checking the performance test at the initial and final of the test.	No abnormalities and no mechanical defects when the performance test was confirmed at the initial and final of the test	-



3701, 40, Simin-daero 365beon-gil, Dongan-gu, Anyang-si, Gyeonggi-do, 14057, Korea Tel: +82-31-425-6200 / Fax: +82-31-424-0450 www.kes.co.kr Report No.: KES-RE-18T0255 Page (7) of (26)





3701, 40, Simin-daero 365beon-gil, Dongan-gu, Anyang-si, Gyeonggi-do, 14057, Korea Tel: +82-31-425-6200 / Fax: +82-31-424-0450 www.kes.co.kr Report No.: KES-RE-18T0255 Page (8) of (26)

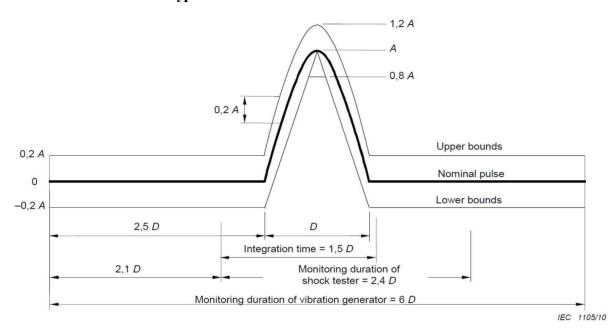
7) Shock testing

) Shock test	ing	1			
Test date Environmental conditions		Detailed description			Remarks
			February 21, 2018 -	_	
			Temperature : (50 Humidity : (50	_	
Powe	er conditions		Store (Power OFF)	☐ Action (Power ON)	_
C	Categories		■ Category 1 (■ C □ Category 2		_
			Vertical	Transverse	Longitudinal
Direction	Peak acceleratio (m/s²)	n A	30	30	50
time and	Nominal duratio (ms)	n D	30	30	30
test level	Number of repetitions (+, -)		3/3	3/3	3/3
	Wave form		Half sine wave	Half sine wave	Half sine wave
Allowable	width of sine wave type		Category 1 (■ Cl	ass A 🗆 Class B)	Refer to 3.8)
Initial	Visual inspection	N	Mechanical damage, lo	-	
measureme	Functional test		Normal ope	-	
Intermedia	Visual inspection		Not-Ap	-	
measureme	Functional test		Not-Ap	-	
Final	Visual inspection	N	Mechanical damage, lo	posening of screw, etc.	-
measureme	Functional test		Normal ope	-	



3701, 40, Simin-daero 365beon-gil, Dongan-gu, Anyang-si, Gyeonggi-do, 14057, Korea Tel: +82-31-425-6200 / Fax: +82-31-424-0450 www.kes.co.kr Report No.: KES-RE-18T0255 Page (9) of (26)

8) Allowable width of sine wave type

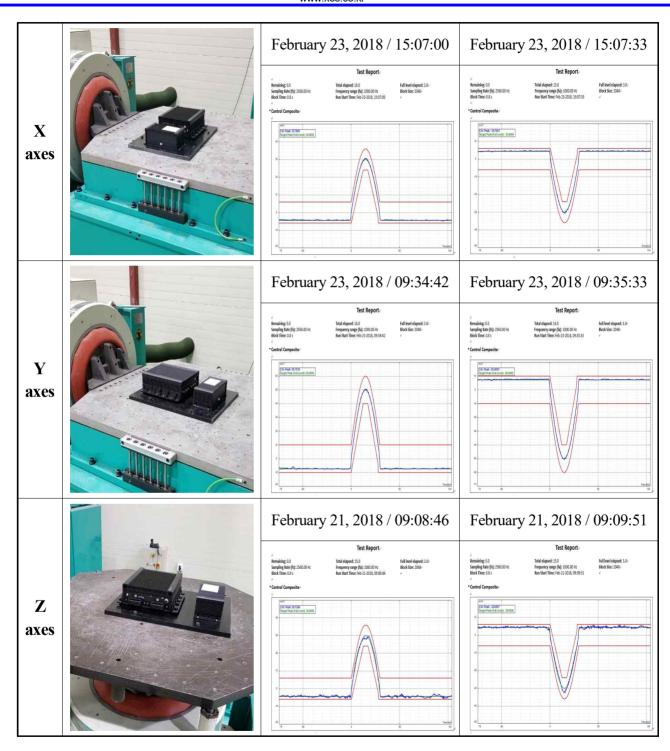


9) Shock test result

Test Items	Test standard	Test result	Remarks
Shock test	Vertical, transverse, and longitudinal shock tests According to Category 1, Class A test method There should be no abnormalities and no mechanical defects when checking the performance test at the initial and final of the test.	No abnormalities and no mechanical defects when the performance test was confirmed at the initial and final of the test	-



3701, 40, Simin-daero 365beon-gil, Dongan-gu, Anyang-si, Gyeonggi-do, 14057, Korea Tel: +82-31-425-6200 / Fax: +82-31-424-0450 www.kes.co.kr Report No.: KES-RE-18T0255 Page (10) of (26)





3701, 40, Simin-daero 365beon-gil, Dongan-gu, Anyang-si, Gyeonggi-do, 14057, Korea Tel: +82-31-425-6200 / Fax: +82-31-424-0450 www.kes.co.kr Report No.: KES-RE-18T0255 Page (11) of (26)

10) Functional random test

Item	Detailed description		Remarks
Test date	February 21, 2018 - February 23, 2018		_
Environmental conditions	Temperature : (25.0 ± 10.0) °C, Humidity : (50 ± 25) % R.H.		-
Power conditions	☐ Store (Power OFF) ■ Action (Power ON)		_
Categories	■ Category 1 (■ Class A □ Class B) □ Category 2 □ Category 3		-

Direction time
and
test level

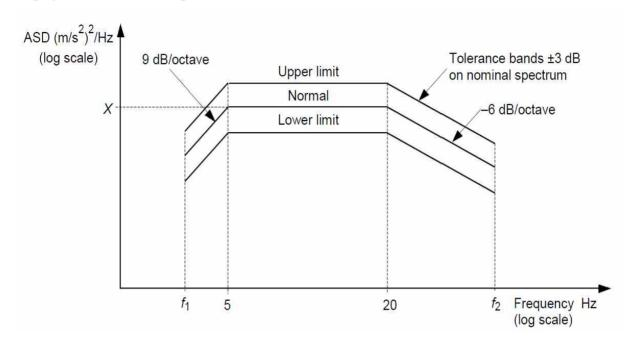
Vertical (15 min)		Transverse (15 min)		Longitudinal (15 min)	
Frequency [Hz]	ASD Levels [m/s²)²/Hz]	Frequency [Hz]	ASD Levels [m/s²)²/Hz]	Frequency [Hz]	ASD Levels [m/s²)²/Hz]
5	0.016 6	5	0.004 1	5	0.007 3
20	0.016 6	20	0.004 1	20	0.007 3
150	-6 dB/oct	150	-6 dB/oct	150	-6 dB/oct
$0.750 \text{ m/s}^2 \text{ r.m.s}$		0.370 m	n/s ² r.m.s	0.500 r	n/s ² r.m.s

ASD spectrum		Category 1 (■ Class A □ Class B)	Refer to 3.11)
Initial	Visual inspection	Mechanical damage, loosening of screw, etc.	-
measurements	Functional test	Normal operation check	-
Intermediate	Visual inspection	Mechanical damage, loosening of screw, etc.	-
measurements	Functional test	Normal operation check	-
Final	Visual inspection	Mechanical damage, loosening of screw, etc.	-
measurements	Functional test	Normal operation check	-



3701, 40, Simin-daero 365beon-gil, Dongan-gu, Anyang-si, Gyeonggi-do, 14057, Korea Tel: +82-31-425-6200 / Fax: +82-31-424-0450 www.kes.co.kr Report No.: KES-RE-18T0255 Page (12) of (26)

11) Category 1 - Class A, ASD spectrum



12) Functional random test result

Test Items	Test standard	Test result	Remarks
Functional random test	Vertical, transverse, and longitudinal functional random test according to Category 1, Class A test method There should be no abnormalities and no mechanical defects when checking the performance test at the initial and final of the test.	No abnormalities and no mechanical defects when the performance test was confirmed at the initial and final of the test	_



3701, 40, Simin-daero 365beon-gil, Dongan-gu, Anyang-si, Gyeonggi-do, 14057, Korea Tel: +82-31-425-6200 / Fax: +82-31-424-0450 www.kes.co.kr Report No.: KES-RE-18T0255 Page (13) of (26)

February 23, 2018 / 15:17:05 Test Report d: 00:11:17 DOF: 64 Run Start Time: Feb-23-2018, 15:17:05 X axes February 23, 2018 / 09:46:38 Test Report \mathbf{Y} axes February 21, 2018 / 09:54:47 d: 00:11:04 rt Time: Feb-21-2018. 09:54:47 \mathbf{Z} axes



3701, 40, Simin-daero 365beon-gil, Dongan-gu, Anyang-si, Gyeonggi-do, 14057, Korea Tel: +82-31-425-6200 / Fax: +82-31-424-0450 www.kes.co.kr Report No.: KES-RE-18T0255 Page (14) of (26)

4. Cooling test : EN 50155:2007 (clause 12.2.3)

1) Test description and symbol

Standard	Symbol	Test description
	Ab	Cold for non heat-dissipating specimens with gradual change of temperature
EN 60068-2-1	Ad	Cold for heat-dissipating specimens with gradual change of temperature that are powered after initial temperature stabilization
	Ae	Cold for heat-dissipating specimens with gradual change of temperature that are required to be powered throughout the test

2) Table 1 - Ambient temperature

	Column 1	Column 2	Column 3	Column 4
Class	Ambient temperature outside vehicle	Internal cubicle temperature	Internal cubicle overtemperature during 10 min	Air temperature surrounding the printed board assembly
T1	-25 °C ~40 °C	-25 °C ~ 55 °C	15 ℃	-25 °C ~ 70 °C
T2	-40 °C ~ 35 °C	-40 °C ~ 55 °C	15 ℃	-40 °C ~ 70 °C
Т3	-25 °C ~ 45 °C	-25 °C ~ 70 °C	15 ℃	-25 °C ~ 85 °C
TX	-40 °C ~ 50 °C	-40 °C ~ 70 °C	15 ℃	-40 °C ~ 85 °C

3) Test instrument performance

Set point temperature control method	Temperature sensor detection and control
Air flow	High wind speed circulation
Air velocity and direction	7.45 m/s, north wind
Applied temperature change rate (slope)	Max. 1 K/min



3701, 40, Simin-daero 365beon-gil, Dongan-gu, Anyang-si, Gyeonggi-do, 14057, Korea Tel: +82-31-425-6200 / Fax: +82-31-424-0450 www.kes.co.kr Report No.: KES-RE-18T0255 Page (15) of (26)

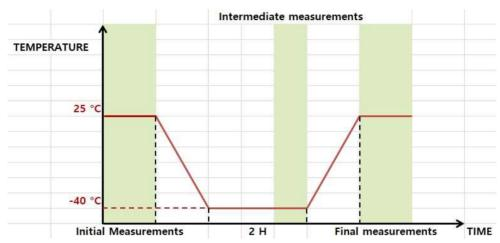
4) Test conditions

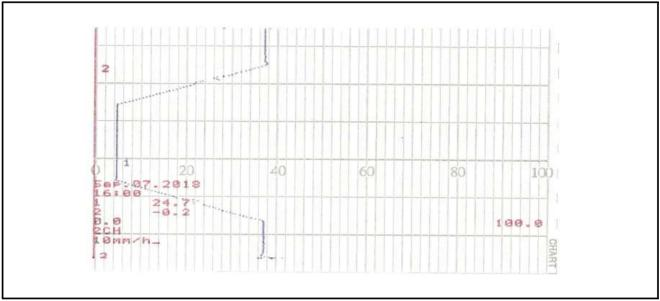
Item		Detailed description	Remarks
Test	date	September 07, 2018	-
Environmental conditions		Temperature : (25.0 ± 10.0) °C, Humidity : (50 ± 25) % R.H.	-
Power co	onditions	■ Store (Power OFF) ☐ Action (Power ON)	-
Categ	gories	Class T3, Column 1	Refer to 4.2)
Specimen cl	assification	☐ Non heat-dissipating specimens ■ heat-dissipating specimens	-
Application	on testing	☐ Test Ab ■ Test Ad ☐ Test Ae	-
Temperature Severity		□ -65 °C □ -55 °C □ -50 °C ■ -40 °C □ -33 °C □ -25 °C □ -20 °C □ -10 °C □ -5 °C □ +5 °C	Tolerance ± 2 K
	Duration	■2 h □16 h □72 h □96 h □Etc	EN 50155
Pre	Applicability	■ No Regulations □ Regulations	-
conditioning	Contents	_	-
Initial	Visual inspection	Mechanical damage, loosening of screw, etc.	-
measurements	Functional test	Normal operation check	-
Intermediate	Visual inspection	Not-Applicable	-
measurements	Functional test	Normal operation check	-
	Applicability	☐ No Regulations ■ Regulations	-
Recovery	Condition	■ Recovery from standard atmospheric conditions □ Etc:	Minimum 1 hour
Final	Visual inspection	Mechanical damage, loosening of screw, etc.	-
measurements	Functional test	Normal operation check	-



3701, 40, Simin-daero 365beon-gil, Dongan-gu, Anyang-si, Gyeonggi-do, 14057, Korea Tel: +82-31-425-6200 / Fax: +82-31-424-0450 www.kes.co.kr Report No.: KES-RE-18T0255 Page (16) of (26)

5) Cooling test graph






6) Test result

Test Items	Test standard	Test result	Remarks
Cooling test	According to EN 60068-2-1 cold resistance test method, it is allowed to stand at -40 °C, 2 hours, no abnormalities and no mechanical defects when the function test is confirmed at the initial, intermediate and final of the test	When the function test was carried out no abnormality and no mechanical defect	-



3701, 40, Simin-daero 365beon-gil, Dongan-gu, Anyang-si, Gyeonggi-do, 14057, Korea Tel: +82-31-425-6200 / Fax: +82-31-424-0450 www.kes.co.kr Report No.: KES-RE-18T0255 Page (17) of (26)





3701, 40, Simin-daero 365beon-gil, Dongan-gu, Anyang-si, Gyeonggi-do, 14057, Korea Tel: +82-31-425-6200 / Fax: +82-31-424-0450 www.kes.co.kr Report No.: KES-RE-18T0255 Page (18) of (26)

5. Dry heat test (T2) : EN 50155:2007 (clause 12.2.4)

1) Test description and symbol

Standard	Symbol	Test description
EN 60068-2-2	Bb	Dry heat for non heat-dissipating specimens with gradual change of temperature
	Bd	Dry heat for heat-dissipating specimens with gradual change of temperature that are not powered during the conditioning period
	Be	Dry heat for heat-dissipating specimens with gradual change of temperature that are required to be powered throughout the test

2) Table 1 – Ambient temperature

	Column 1	Column 2	Column 3	Column 4
Class	Ambient temperature outside vehicle	Internal cubicle temperature	Internal cubicle overtemperature during 10 min	Air temperature surrounding the printed board assembly
T1	-25 °C ~40 °C	-25 °C ~ 55 °C	15 ℃	-25 °C ~ 70 °C
T2	-40 °C ~ 35 °C	-40 °C ~ 55 °C	15 ℃	-40 °C ~ 70 °C
Т3	-25 °C ~ 45 °C	-25 °C ~ 70 °C	15 ℃	-25 °C ~ 85 °C
TX	-40 °C ~ 50 °C	-40 °C ~ 70 °C	15 ℃	-40 °C ~ 85 °C

3) Test instrument performance

Set point temperature control method	Temperature sensor detection and control
Air flow	High wind speed circulation
Air velocity and direction	7.41 m/s, north wind
Applied temperature change rate (slope)	Max. 1 K/min



3701, 40, Simin-daero 365beon-gil, Dongan-gu, Anyang-si, Gyeonggi-do, 14057, Korea Tel: +82-31-425-6200 / Fax: +82-31-424-0450 www.kes.co.kr Report No.: KES-RE-18T0255 Page (19) of (26)

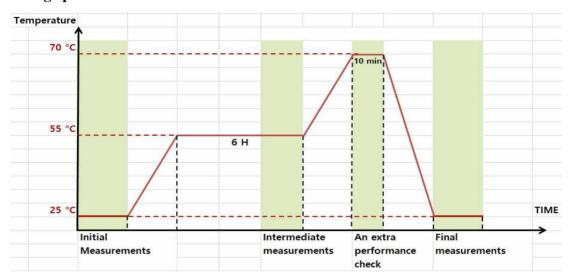
4) Test conditions

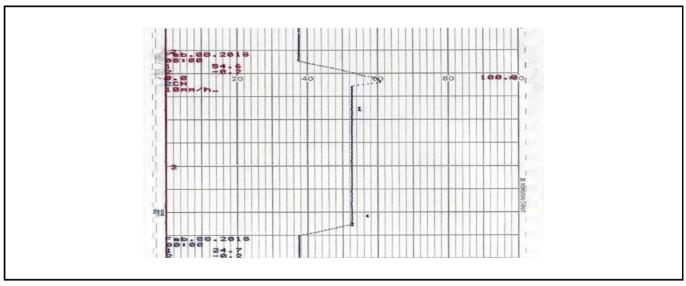
Item		Detailed description	Remarks
Test	date	February 08, 2018 ~ February 08, 2018	-
Environment	al conditions	Temperature: (25.0 ± 10.0) °C, Humidity: (50 ± 25) % R.H.	-
Power co	onditions	■ Store (Power OFF) ☐ Action (Power ON)	-
Categ	gories	Class T2, Column 2	Refer to 5.2)
Specimen cl	assification	☐ Non heat-dissipating specimens heat-dissipating specimens	-
Application	on testing	☐ Test Bb ■ Test Bd ☐ Test Be	-
Temperature Severity		□ 1000 °C □ 800 °C □ 630 °C □ 500 °C □ 400 °C □ 315 °C □ 250 °C □ 175 °C □ 155 °C □ 125 °C □ 100 °C □ 85 °C □ 70 °C □ 65 °C □ 60 °C ■ 55 °C □ 50 °C □ 45 °C □ 40 °C □ 35 °C □ 30 °C	Tolerance ± 2 K
	Duration	☐ 2 h ☐ 16 h ☐ 72 h ☐ 96 h ☐ 168 h ☐ 240 h ☐ 336 h ☐ 1 000 h ■ Etc: 6 h + 10 min	EN 50155
Initial	Visual inspection	Mechanical damage, loosening of screw, etc.	-
measurements	Functional test	Normal operation check	-
Intermediate	Visual inspection	Not-Applicable	-
measurements	Functional test	Normal operation check	-
An extra performance check	Functional test	70 °C, 10 min, Normal operation check	-
	Applicability	☐ No Regulations ■ Regulations	-
Recovery	Condition	■ Recovery from standard atmospheric conditions □ Etc:	Minimum 1 hour
Final	Visual inspection	Mechanical damage, loosening of screw, etc.	-
measurements	Functional test	Normal operation check	-



3701, 40, Simin-daero 365beon-gil, Dongan-gu, Anyang-si, Gyeonggi-do, 14057, Korea Tel: +82-31-425-6200 / Fax: +82-31-424-0450 www.kes.co.kr Report No.: KES-RE-18T0255 Page (20) of (26)

5) Dry heat test graph






6) Test result

Test Items	Test standard	Test result	Remarks
Dry heat test	According to EN 60068-2-2 Dry heat test method, it is allowed to stand at 55 °C, 6 hours, no abnormalities and no mechanical defects when the function test is confirmed at the initial, intermediate and final stages of the test	When the function test was carried out no abnormality and no mechanical defect	-



3701, 40, Simin-daero 365beon-gil, Dongan-gu, Anyang-si, Gyeonggi-do, 14057, Korea Tel: +82-31-425-6200 / Fax: +82-31-424-0450 www.kes.co.kr Report No.: KES-RE-18T0255 Page (21) of (26)





3701, 40, Simin-daero 365beon-gil, Dongan-gu, Anyang-si, Gyeonggi-do, 14057, Korea Tel: +82-31-425-6200 / Fax: +82-31-424-0450 www.kes.co.kr Report No.: KES-RE-18T0255 Page (22) of (26)

6. Dry Heat Test (TX): EN 50155:2007 (clause 12.2.4)

1) Test description and symbol

Standard	Symbol	Test description			
EN 60068-2-2	Bb	Dry heat for non heat-dissipating specimens with gradual change of temperature			
	Bd	Dry heat for heat-dissipating specimens with gradual change of temperature that are not powered during the conditioning period			
	Be	Dry heat for heat-dissipating specimens with gradual change of temperature that are required to be powered throughout the test			

2) Table 1 - Ambient temperature

	Column 1	Column 2	Column 3	Column 4 Air temperature surrounding the printed board assembly	
Class	Ambient temperature outside vehicle	Internal cubicle temperature	Internal cubicle overtemperature during 10 min		
T1	-25 °C ~40 °C	-25 °C ~ 55 °C	15 ℃	-25 °C ~ 70 °C	
T2	-40 °C ~ 35 °C	-40 °C ~ 55 °C	15 ℃	-40 °C ~ 70 °C	
Т3	-25 °C ~ 45 °C	-25 °C ~ 70 °C	15 ℃	-25 °C ~ 85 °C	
TX	-40 °C ~ 50 °C	-40 °C ~ 70 °C	15 °C	-40 °C ~ 85 °C	

3) Test instrument performance

Set point temperature control method	Temperature sensor detection and control		
Air flow	High wind speed circulation		
Air velocity and direction	7.41 m/s, north wind		
Applied temperature change rate (slope)	Max. 1 K/min		



3701, 40, Simin-daero 365beon-gil, Dongan-gu, Anyang-si, Gyeonggi-do, 14057, Korea Tel: +82-31-425-6200 / Fax: +82-31-424-0450 www.kes.co.kr Report No.: KES-RE-18T0255 Page (23) of (26)

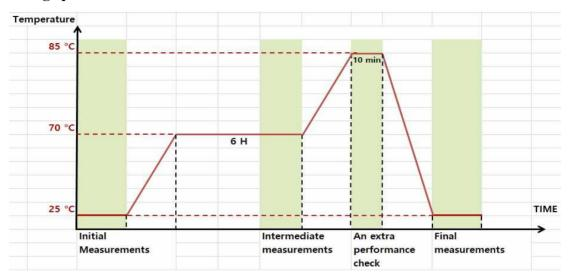
4) Test conditions

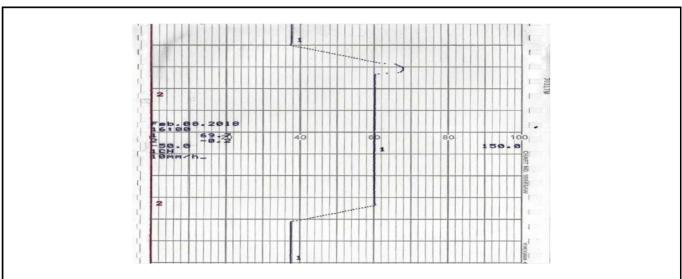
Item		Detailed description	Remarks	
Test	date	February 08, 2018 ~ February 08, 2018	-	
Environment	al conditions	Temperature: (25.0 ± 10.0) °C, Humidity: (50 ± 25) % R.H.	-	
Power co	onditions	■ Store (Power OFF) □ Action (Power ON)	-	
Categ	ories	Class TX, Column 2	Refer to 6.2)	
Specimen classification Application testing		☐ Non heat-dissipating specimens heat-dissipating specimens	-	
		☐ Test Bb ■ Test Bd ☐ Test Be	-	
Severity	Temperature	□ 1000 °C □ 800 °C □ 630 °C □ 500 °C □ 400 °C □ 315 °C □ 250 °C □ 175 °C □ 155 °C □ 125 °C □ 100 °C ■ 85 °C □ 60 °C □ 55 °C □ 50 °C □ 45 °C □ 40 °C □ 35 °C □ 30 °C	Tolerance ± 2 K	
	Duration	☐ 2 h ☐ 16 h ☐ 72 h ☐ 96 h ☐ 168 h ☐ 240 h ☐ 336 h ☐ 1 000 h ■ Etc: 6 h + 10 min	EN 50155	
Initial	Visual inspection	Mechanical damage, loosening of screw, etc.	-	
measurements	Functional test	Normal operation check	-	
Intermediate	Visual inspection	Not-Applicable	-	
measurements	Functional test	Normal operation check	-	
An extra performance check	Functional test	85 °C, 10 min, Normal operation check		
	Applicability	☐ No Regulations ■ Regulations	-	
Recovery	Condition	■ Recovery from standard atmospheric conditions □ Etc:	Minimum 1 hour	
Final	Visual inspection	Mechanical damage, loosening of screw, etc.	-	
measurements	Functional test	Normal operation check	-	



3701, 40, Simin-daero 365beon-gil, Dongan-gu, Anyang-si, Gyeonggi-do, 14057, Korea Tel: +82-31-425-6200 / Fax: +82-31-424-0450 www.kes.co.kr Report No.: KES-RE-18T0255 Page (24) of (26)

5) Dry heat test graph





6) Test result

Test Items	Test standard	Test result	Remarks
Dry heat test	According to EN 60068-2-2 Dry heat test method, it is allowed to stand at 70 °C, 6 hours, no abnormalities and no mechanical defects when the function test is confirmed at the initial, intermediate and final stages of the test	When the function test was carried out no abnormality and no mechanical defect	-



3701, 40, Simin-daero 365beon-gil, Dongan-gu, Anyang-si, Gyeonggi-do, 14057, Korea Tel: +82-31-425-6200 / Fax: +82-31-424-0450 www.kes.co.kr Report No.: KES-RE-18T0255 Page (25) of (26)

Internal chamber Dry heat **During** the test test (TX) Normal operation check



3701, 40, Simin-daero 365beon-gil, Dongan-gu, Anyang-si, Gyeonggi-do, 14057, Korea Tel: +82-31-425-6200 / Fax: +82-31-424-0450 www.kes.co.kr Report No.: KES-RE-18T0255 Page (26) of (26)

7. Used instrument list

No	KES Management Number	Instrument Name	Mfr.	Model	Serial #	Date of Calibration	Calibration Valid Until	Calibration Cycle	Remark
1	KES-RE-052	Extended Range DC Power Supply	TAKASAGO	ZX-400L	428700080135	2018.01.15	2019.01.15	1 year	-
2	KES-RE-107	Vibration Exciter	JINN Co., LTD	S701LS4-450M	20170523	2017.07.14	2018.07.14	1 year	-
3	KES-RE-109	Temp. & Humid. Chamber	SJ SCIENCE CO	SJ-TH-S150	SJ-TH-S150- 171205	2018.01.03	2019.01.03	1 year	-

⁻ The end of test report -